

Biological Forum – An International Journal

14(4): 618-622(2022)

ISSN No. (Print): 0975-1130 ISSN No. (Online): 2249-3239

# Animal Husbandry Practices and Manure Management for Cost-effective Mitigation of Greenhouse Gas Emissions from Dairy Farms in India

Periyasamy Vijayakumar, A. Singaravadivelan, D. Senthilkumar, R. Nithiaselvi, D. Santhi and K. Shibi Thomas Livestock Farm Complex, Veterinary College and Research Institute, TANUVAS, Orathanadu (Tamil Nadu), India.

> (Corresponding author: Periyasamy Vijayakumar\*) (Received 31 August 2022, Accepted 22 October, 2022) (Published by Research Trend, Website: www.researchtrend.net)

ABSTRACT: Livestock is the main driver for sustainable development in the Indian agriculture system. Livestock contributes both directly and indirectly to climate change through the emissions of carbon dioxide (CO<sub>2</sub>), methane (CH<sub>4</sub>), and nitrous oxide (N<sub>2</sub>O). Through the adaption of best mitigation practices, this livestock sector can reduce its environmental impacts and become more efficient in the use of resources. Hence, this study was planned in order to assess the greenhouse gases (GHGs) emission level in the organized dairy farm with the proposed interventions like improvement in animal reproductive performance, animal health, and manure management. The total GHGs emission in baseline production and the proposed interventions package were 735379 kgCO2-eq/year and 525231 kgCO2-eq/year respectively. With the proposed interventions package, a reduction of 40.59% in total CH<sub>4</sub> was observed from the baseline production system. Through the adoption of the manure management system, there was a reduction of 87.42% CH<sub>4</sub> emission and a reduction of 16.97% N<sub>2</sub>O emission was observed. Further, there is a reduction of 29.84% in GHG emissions linked to milk production observed in comparison with baseline production. Based on the findings of this study, if there is an improvement in animal reproductive performance, animal health and manure management showed a 28.58% reduction in total GHG emission annually. Hence, if the proposed interventions were to be implemented in the organized dairy cattle farming system, the GHG emission could potentially be mitigated.

Keywords: Climate change mitigation; greenhouse gases; crossbred Jersey cattle; Indian dairy farming.

### INTRODUCTION

Climate change is a major threat to the sustainability of livestock production systems around the world (Moss et al., 2000). The livestock production system has a key role in bringing food security in both developed and developing countries (Naqvi and Sejian 2011). The livestock sector plays a major role in the rural economy of India. Livestock contributes both directly (emissions from enteric fermentation and manure management) and indirectly (from feed-production activities) to climate change through the emissions of greenhouse gases (GHGs) such as carbon dioxide (CO<sub>2</sub>), methane (CH<sub>4</sub>), and nitrous oxide (N<sub>2</sub>O) (Sejian et al., 2015; Bhatta et al., 2015; Sejian et al., 2022). The future growth and sustainability of the Indian livestock sector majorly depend on the rigorous efforts towards intervention measures and mitigation strategies to control GHGs emissions from the livestock.

The CH<sub>4</sub> and CO<sub>2</sub> are natural by-products of microbial fermentation of carbohydrates in the rumen and the hindgut of ruminant animals. The livestock excreta (manure and urine) and its subsequent manure management practices contribute to the emission of CH<sub>4</sub> and N<sub>2</sub>O into the atmosphere. Major GHGs emissions in livestock production systems currently arise from enteric fermentation (CH<sub>4</sub>) and manure

management and fertilizers (N<sub>2</sub>O) used in the production of feed for ruminant animals (Hristov *et al.*, 2013; Opio *et al.*, 2013). The development of management strategies to mitigate GHGs emissions from ruminant livestock is possible and desirable (Bhatta *et al.*, 2015; Sejian *et al.*, 2022). Hence, high-quality research in animal production science is currently required to sustain livestock production systems in the changing climate scenario (Sejian *et al.*, 2012).

The livestock sector plays a role in Indian agricultural GHGs emissions scenarios, and the adaption of advanced animal husbandry practices is the best mitigation option for reducing the emission of GHGs from the livestock sector. Even though increasing the productivity of the livestock remains the best mitigation option for reducing the emission of GHGs (Capper et al., 2009; Bannink et al., 2011; Hristov et al., 2013), there is a practical limitation in Indian livestock production system. India has vast cattle genetic sources and animals maintained for various reasons. In addition to producing milk and meat, bullocks were used for ploughing, carting, and transport in agricultural operations. Further, cattle are used for sports activity in festival seasons, various socio-religious functions, as a companion animal, and as social security to the owners in terms of their status in society, and rearing of cattle is

a part of the Indian culture. Hence, the adaption of advanced animal husbandry practices in cattle rearing systems is the best mitigation option.

Several methods are available forquantifying GHG emissions such as individual animal techniques using respiration chamber, sulphur hexafluoride (SF6) technique, in vitro gas production technique (IVGPT), and modelling techniques (Sejian et al., 2016; Silpa et al., 2021). The selection of the most appropriate method is based on several factors such as cost, time, level of accuracy, and experimental design (Bhatta et al., 2006). Dairy production is a complex system involving various inputs like feed and fodder production, farming system, manure management, and transport of animal produce. Hence, measuring GHGs emissions from every input involved in dairy production system would be expensive and time consuming (Sejian et al., 2016). Therefore, the modelling techniques are superior to other methods of estimating GHG emissions from large herds of cattle at the country, regional and organized farm levels is an attractive alternative approach (Mottet et al., 2017; Herrero et al., 2016; Kiggundu et al., 2019). There is limited information on GHGs emissions from organized dairy cattle farming systems in India. This GHGs emissions information is critical in designing intervention measures and strategies to mitigate the adverse impacts of climate change on livestock production in the Indian farming system. Therefore, the purpose of this study was to estimate the GHGs emissions from organized dairy cattle farm and quantify the potential benefits of a package of mitigation strategies.

## MATERIALS AND METHODS

The present study was carried out at Dairy unit of Livestock Farm Complex, Veterinary College and Research Institute, Orathanadu, Tamil Nadu, India. Crossbred Jersey cows were purchased based on phenotypic characters and production records from milk shed areas in various districts of Tamil Nadu. The exact genetic composition (inheritance level of Jersey/nondescript) of these crossbred cows are unknown. This population constitutes of various inheritances level of Jersey and non-descript cross. All crossbred Jersey animals were kept under same environment with similar management practices. All animals were kept under semi-intensive system of management. The calves were weaned at 2-3 months after birth. The adult animals fed with 25-30 kg green fodder and 5-7 kg of dry fodder daily. The portable water was given ad lib. The concentrate feed of 2 kg was provided for maintenance and additional feed was given at the rate of 400 g for every kg of milk production. Milking was carried out twice a day at 12 hrs interval. Periodical disease screening for Tuberculosis, Johne's disease and Brucellosis was carried out. Animals were vaccinated against Foot-and mouth disease and Hemorrhagic septicaemia. Animals were observed for estrus signs and artificial insemination was carried out after 12 hrs of onset of estrus signs.

**Model description.** The analysis of GHG emissions  $(CO_2, CH_4, and N_2O)$  was undertaken using the Global

Livestock Environmental Assessment Model (GLEAMi) version 2.0 (https://gleami.apps.fao.org/). GLEAM-i is a modelling tool developed by the Food Agricultural Organization (FAO) to enable the livestock sector to assess the GHG emission for the different farming systems. The model calculates total emissions, milk and meat production for a given dairy farming system within a defined area. The emissions per unit of product can also be calculated for combinations of different commodities/farming systems/locations at different spatial scales (FAO, 2017).

Estimation of GHG emissions and production. To estimate the GHG emissions, the data were categorized and analysed under the dairy systems in GLEAM-i version 2.0. Following this configuration, the observed data (Herd, Feed, and manure) for the year 2021 was entered into the baseline cells in GLEAM-i to obtain the baseline production and the corresponding GHG emissions. For Scenario GHG emissions, this study considered interventions for improvement in animal reproductive performance, animal health and manure management system. Considering their physical applicability, the scenario interventions in this study therefore were:

1. **Herd:** A reduction in age at first parturition from 39 months to 36 months and an increasing fertility rate from 75% to 85%.

2. **Herd:** The mortality rate was reduced from 5% to 1 % in adult animals and 10% to 5 % in both young males and female animals.

3. **Manure:** Reduction in liquid/slurry storage use by 75% and increased use of solid storage by 75% in organized dairy farming.

## **RESULTS AND DISCUSSION**

The Global Livestock Environmental Assessment Model is a GIS framework that estimates the greenhouse gas emissions along livestock supply chains under a life cycle assessment approach. The observed data (Herd, Feed, and manure) for the year 2021 was entered into the baseline cells in GLEAM-i to obtain the baseline production and the corresponding GHG emissions. The total GHG emission in baseline production was 735379 kgCO<sub>2</sub>-eq/year. Among the three GHGs (carbon dioxide, methane, and nitrous oxide), total methane represented 488560 kgCO<sub>2</sub>eq/year of the total emissions while total nitrous oxide and carbon dioxide estimates were 162151 kgCO2eq/year and 84668 kgCO<sub>2</sub>-eq/year respectively (Fig. 1). In the baseline dairy production system, the CH<sub>4</sub> emissions from enteric fermentation, CO<sub>2</sub> emissions from feed production, N<sub>2</sub>O from fertilizer and crop residues, N<sub>2</sub>O from manure applied and deposited, CH4 from manure management, and N2O from manure management were 60.64%, 14.37%, 8.82%, 6.58%, 4.55% and 3.49% respectively (Table 1). The main sources of GHG emission were CH4 emission from enteric fermentation and this finding agrees with the findings of studies done by Borhan et al. (2012); Thoma et al. (2013); Kiggundu et al. (2019). The emission intensity per kg of milk and meat protein production was 110 kgCO<sub>2</sub>-eq/kg protein and 87 kg CO<sub>2</sub>-eq/kg protein respectively (Fig. 2). Kiggundu et al.

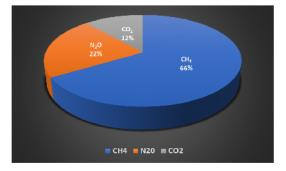
(2019) reported Uganda's cattle corridor farming systems emission intensity for milk and meat production were 74.9 kg CO<sub>2</sub>-eq/kg protein, and 639 kg CO<sub>2</sub>-eq/kg protein respectively. Further, Havlík et al. (2014) reported the milk and meat emission intensities with a range of 12-140 kg CO2-eq/kg protein and 58-1000 kg CO<sub>2</sub>-eq/kg protein respectively. Hence, the emission intensity of Indian crossbred cattle is agreeing with the findings of previous studies. However, the emission intensities of the European livestock sectors  $(22.6 \text{ kg CO}_2\text{-eq per kg for beef and only } 1.3 \text{ kg CO}_2\text{-eq})$ per kg for milk) or developed countries reported are far lower than the intensities in our study (Lesschen et al., 2011). This dissimilarity in intensities could be explained by the major differences in the purpose of the cattle rearing system and the existing agricultural system. For the baseline year (2021), the estimated milk protein production was 6171 kg protein/year while the meat protein estimate was 620 kg protein/year.

With the proposed interventions package, the total GHG emission was 525231 kgCO<sub>2</sub>-eq/year (Fig. 3). There is a reduction of total GHG emissions of 28.58% (or 210148 kgCO<sub>2</sub>/year) from the baseline production system to the proposed interventions package that could have been realized (Table 1). Among the three GHGs, total methane represented 290257 kgCO<sub>2</sub>-eq/year of the total emissions while total nitrous oxide and carbon dioxide estimates were 151971 kgCO<sub>2</sub>-eq/year and 83003 kgCO<sub>2</sub>-eq/year respectively (Fig. 3). The emission intensity in the proposed interventions package for per kg of milk and meat protein production were 77 kgCO<sub>2</sub>-eq/kg protein and 59 kgCO<sub>2</sub>-eq/kg protein respectively. In the proposed interventions package, the estimated milk protein production was 6171 kg protein/year while the meat protein estimate was 793 kg protein/year.

The mitigation options of reducing the animal's mortality rate and improving the reproductive performances that reduce GHG emissions by increasing herd productivity and enhancing animal health and longevity (Hristov et al., 2013). These intervention practices improve the efficiency of the animal production system and reduce both CH<sub>4</sub> and N<sub>2</sub>O emissions from enteric fermentation and animal manure (Stott *et al.*, 2010). The  $CH_4$  and  $N_2O$  emission value is greatly increased when the productive potential is reduced due to poor health (Bell et al., 2008). The total CH<sub>4</sub>, N<sub>2</sub>O and CO<sub>2</sub> emissions in baseline and proposed interventions package were 14,369.42 kgCH<sub>4</sub>/year, 544.13 kgN<sub>2</sub>O/year, 84,668.06 kgCO<sub>2</sub>/year and 8,536.98 kgCH<sub>4</sub>/year, 509.97 kgN<sub>2</sub>O/year, 83,003.23 kgCO<sub>2</sub>/year respectively. The emissions from milk production in the baseline and proposed interventions package were 681,401.38 kgCO<sub>2</sub>/year and 478,102.45 kgCO<sub>2</sub>/year respectively (Table 1). There is the reduction of 29.84% in GHG emissions linked to milk production was observed in our study.

Improved animal reproductive performance is expected to result in increased herd productivity, thereby diluting  $CH_4$  and  $N_2O$  emissions per unit product. Poor fertility increases GHG emissions from livestock production systems. The poor fertility causes livestock producers to maintain a greater number of animals per unit of production and keep more replacement male/female animals to maintain herd size (Garnsworthy 2004; Bell et al., 2008; Crosson et al., 2011). Hence, this will increase the GHG emission level in that dairy farm. The total GHGs emissions from adult females in baseline and proposed interventions packages were 537,167.06 kgCO<sub>2</sub>/year and 393,944.61 kgCO<sub>2</sub>/year respectively with a reduction of 26.66%. The total GHGs emissions from replacement females in the baseline and proposed interventions packages were 183,927.54 kgCO<sub>2</sub>/year and 120,375.34 kgCO<sub>2</sub>/year respectively with a reduction of 34.55%. The factors such as nutritional status, micronutrient deficiencies, service period, the timing of artificial insemination, dry period, method of estrus detection, and method of pregnancy diagnosis are key factors that determine animal fertility (Mourits et al., 2000). Hence, improvement in animal reproductive performance will lead to decreases in the GHG emission level.

Ina liquid/slurry system of manure management, where dung mixed water and the resulting slurry are removed daily from the animal shed into the pit. This method was easy when animals were maintained in semi loose housing system of organized dairy cattle farming. But, the major problem with this system is the emission of a higher level of CH<sub>4</sub> (6,471.53 kgCH<sub>4</sub>/year). Hence, the proposed intervention to counter this problem is to increase the solid storage by75% and thereby decrease the CH<sub>4</sub> (814.20 kgCH<sub>4</sub>/year) emission level upto 87.42% was observed in our study. In solid storage the fresh manure is collected into unconfined piles for several months resulting in microorganisms breaking down organic matter producing GHGs and aeration can potentially result in a reduction in CH<sub>4</sub> and an increase in N<sub>2</sub>O (Petersen et al., 2013; Webb et al., 2012). Solid storage is a commonly practiced manure management system in Indian dairy cattle farming. Further, by the adoption of the manure management system, there was a reduction of 87.42% CH<sub>4</sub> emission and a reduction of 16.97% N<sub>2</sub>O emission from manure management. With the proposed interventions package, a reduction of 40.59% in total CH<sub>4</sub> was observed from the baseline production system.



**Fig. 1.** The proportion of distribution of greenhouse gases (carbon dioxide, methane, and nitrous oxide) emissions from the baseline dairy production system.

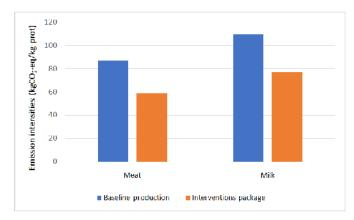


Fig. 2. The emission intensity per kg of milk and meat protein production in the baseline dairy production system and the proposed interventions package system.

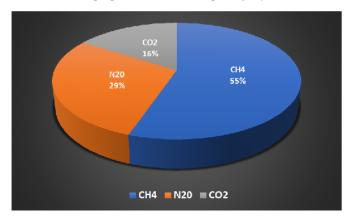


Fig. 3. The proportion of distribution of greenhouse gases (carbon dioxide, methane, and nitrous oxide) emissions from the proposed interventions package system.

Table 1: The greenhouse gas emission level in the baseline dairy production system and the proposed						
interventions package system.						

Sr. No	Parameter	Baseline production	Interventions package	% Change in GHGs emission level	Unit
1.	CH <sub>4</sub> : Manure - CH <sub>4</sub> from manure management	6,471.53	814.2	-87.42%	kgCH <sub>4</sub> /year
2.	Total CH <sub>4</sub>	14,369.42	8,536.98	-40.59%	kgCH <sub>4</sub> /year
3.	Total GHG emissions (Replacement Females)	1,83,927.54	1,20,375.34	-34.55%	kgCO <sub>2</sub> - eq/year
4.	Meat emission intensity	87.06	59.42	-31.74%	kgCO <sub>2</sub> - eq/kgProt
5.	GHG emissions linked to milk production	6,81,401.38	4,78,102.45	-29.84%	kgCO <sub>2</sub> /year
6.	Milk emission intensity	110.42	77.48	-29.84%	kgCO <sub>2</sub> - eq/kgProt
7.	Total GHG emissions (Replacement Males)	3,436.74	2,414.90	-29.73%	kgCO <sub>2</sub> - eq/year
8.	Total GHG emissions	7,35,379.45	5,25,231.40	-28.58%	kgCO <sub>2</sub> - eq/year
9.	Total GHG emissions (Adult Females)	5,37,167.06	3,93,944.61	-26.66%	kgCO <sub>2</sub> - eq/year
10.	N <sub>2</sub> O from manure management	121.84	101.16	-16.97%	kgN <sub>2</sub> O/year
11.	Total N <sub>2</sub> O	544.13	509.97	-6.28%	kgN <sub>2</sub> O/year
12.	Number of heads	157.69	150.51	-4.55%	
13.	Feed: N <sub>2</sub> O from manure applied and deposited	311.68	300.65	-3.54%	kgN <sub>2</sub> O/year
14.	Feed: CO <sub>2</sub> feed production	47,871.92	46,792.33	-2.26%	kgCO <sub>2</sub> /year
15.	FEED: N <sub>2</sub> O from fertilizer and crop residues	110.61	108.16	-2.22%	kgN <sub>2</sub> O/year
16.	CH <sub>4</sub> : enteric fermentation	7,897.89	7,722.78	-2.22%	kgCH <sub>4</sub> /year
17.	Total feed intake	3,82,607.07	3,74,227.53	-2.19%	kgDM/year
18.	Total CO <sub>2</sub>	84,668.06	83,003.23	-1.97%	kgCO <sub>2</sub> /year

#### CONCLUSION

This study assessed the GHG emission level in the organized dairy farming system with the baseline data and with the proposed interventions like improvement in animal reproductive performance, animal health, and manure management in Indian conditions. The most important GHG emission source was enteric fermentation followed by  $CO_2$  emissions from feed production. With the proposed interventions package, there is a reduction of 28.58% of total GHG emissions annually. Hence, the Indian dairy cattle farming system should address the intervention areas related to animal reproductive performance, animal health, and manure management in order to sustain the livestock production system in the changing climate scenario.

Acknowledgements. The contributions of the staff of Veterinary College and Research Institute, Orathanadu, in recording and maintenance of data are acknowledged. **Conflict of Interest.** None.

#### REFERENCES

- Bannink, A., Van Schijndel, M. W., & Dijkstra, J. (2011). A model of enteric fermentation in dairy cows to estimate methane emission for the Dutch National Inventory Report using the IPCC Tier 3 approach. *Animal feed science and technology*, 166, 603-618.
- Bell, M.J., Wall, E., Simm, G., Russell, G. and Roberts, D. J. (2008). Reducing dairy herd methane emissions through improved health, fertility and management. In P. Rowlinson, M. Steele & A. Nefzaoui, eds. Livestock and Global Climate Change, Hammamet, Tunisia, Cambridge University Press, 123–126.
- Bhatta, R., Enishi, O. and Kurihara, M. (2006). Measurement of methane production from ruminants-a review. Asian Australasian Journal of Animal Sciences, 20, 1305–1318.
- Bhatta, R., Malik, P. K. and Prasad, C. S. (2015). Enteric methane emission: status, mitigation and future challenges—an Indian perspective (chapter 15). In: Malik, P.K., Bhatta, R., Takahashi, J., Kohn, R.A., and Prasad, C.S. (eds.), Livestock Production and Climate Change. Publisher CABI, Oxfordshire, UK & CABI, Boston, MA, USA, 229–244.
- Capper, J. L., Cady, R. A. and Bauman, D. E. (2009). The environmental impact of dairy production: 1944 compared with 2007. J. Anim. Sci., 87, 2160–2167.
- Crosson, P., Shalloo, L., O'brien, D., Lanigan, G. J., Foley, P. A., Boland, T. M., & Kenny, D. A. (2011). A review of whole farm systems models of greenhouse gas emissions from beef and dairy cattle production systems. *Animal Feed Science and Technology*, *166*, 29-45.
- FAO (2017). Global livestock environmental assessment model. Model description. version 2.0http://www.fao.org/fileadmin/user\_upload/gleam/docs /GLEAM\_2.0\_Model\_description.pdf (accessed 18.07.21).
- Garnsworthy, P. (2004). The environmental impact of fertility in dairy cows: a modelling approach to predict methane and ammonia emissions. *Anim. Feed Sci. Technol.*, 112, 211– 223.
- Herrero, M., Henderson, B. and Havlík, P. (2016). Greenhouse gas mitigation potentials in the livestock sector. *Nature Clim Change*, 6, 452–461.
- Hristov, A.N., Oh, J., Lee, C., Meinen, R., Montes, F., Ott, T., Firkins, J., Rotz, A., Dell, C., Adesogan, A., Yang, W.,

Tricarico, J., Kebreab, E., Waghorn, G., Dijkstra, J. and Oosting, S. (2013). Mitigation of greenhouse gas emissions in livestock production – A review of technical options for non-CO<sub>2</sub> emissions. Edited by Pierre J. Gerber, Benjamin Henderson and Harinder P.S. Makkar. FAO Animal Production and Health Paper No. 177. FAO, Rome, Italy.

- Kiggundu, N., Ddungu, S.P., Wanyama, J., Cherotich, S., Mpairwe, D., Zziwa, E., Mutebi, F. and Falcucci, A. (2019). Greenhouse gas emissions from Uganda's cattle corridor farming systems. *Agricultural Systems*, 176, 102649.
- Moss, A.R., Jounany, J. P. and Neevbold, J. (2000). Methane production by ruminants: its contribution to global warming. Ann. Zootech, 49, 231–253.
- Mottet, A., Henderson, B. and Opio, C. (2017). Climate change mitigation and productivity gains in livestock supply chains: insights from regional case studies. *Reg. Environ. Change*, 17, 129–141.
- Mourits, M. C. M., Galligan, D. T., Dijkhuizen, A. A. and Huirne, R. B. M. (2000). Optimization of dairy heifer management decisions based on production conditions of Pennsylvania. J. Dairy Sci., 83, 1989–1997.
- Naqvi, S. M. K. and Sejian, V. (2011). Global climate change: role of livestock. Asian Journal of Agri-cultural Sciences, 3(1), 19–25.
- Opio, C., Gerber, P., Mottet, A., Falcucci, A., Tempio, G., MacLeod, M., Vellinga, T., Henderson, B. and Steinfeld, H. (2013). Greenhouse gas emissions from ruminant supply chains – A global life cycle assessment. Food and Agriculture Organization of the United Nations (FAO), Rome.
- Petersen, S. O., Blanchard, M., Chadwick, D., Del Prado, A., Edouard, N., Mosquera, J. and Sommer, S. G. (2013). Manure management for greenhouse gas mitigation. *Animal*, 7, 266–282.
- Sejian, V., Bhatta, R., Malik, P. K., Madiajagan, B., Al-Hosni, Y. A. S. and Gaughan, M. S. (2016). Livestock as Sources of Greenhouse Gases and Its Significance to Climate Change. In B. L. Moya, & J. Pous (Eds.), Greenhouse Gases. Intech Open.
- Sejian, V., Chauhan, S. S., Devaraj, C., Malik, P. K., and Bhatta, R. (2022). Climate Change and Livestock Production: Recent Advances and Future Perspectives.
- Sejian, V., Gaughan, J., Baumgard, L. and Prasad, C. S. (2015). Climate Change Impact on Livestock: Adaptation and Mitigation. Springer-Verlag GMbH Publisher, New Delhi, India, 1–532.
- Sejian, V., Indu, S., Ujor, V., Ezeji, T., Lakritz, J. and Lal, R. (2012). Global climate change: enteric methane reduction strategies in livestock. In: Environmental stress and amelioration in livestock production.
- Sejian, V., Naqvi, S.M.K., Ezeji, T., Lakritz, J. and Lal, R. (eds.), Springer-Verlag GMbH Publisher, Germany. 469–502
- Silpa, M. V., König, S., Sejian, V., Malik, P. K., Nair, M. R. R., Fonseca, V. F. C., Maia, A. S. C. and Bhatta, R. (2021). Climate-Resilient Dairy Cattle Production: Applications of Genomic Tools and Statistical Models. *Front. Vet. Sci*, 8, 625189.
- Stott, A., MacLeod, M. and Moran, D. (2010). Reducing Greenhouse Gas Emissions Through Better Animal Health. Rural Policy Centre, Scottish Agricultural College. Webb, J., Sommer, S. G., Kupper, T., Groenestein, K., Hutchings, N. J., Eurich-Menden, B., Rodhe, L., Misselbrook, T. H. and Amon, B. (2012). Emissions of ammonia, nitrous oxide and methane during the management of solid manures. In: Agroecology and Strategies for Climate Change. Springer.

**How to cite this article:** Periyasamy Vijayakumar, A. Singaravadivelan, D. Senthilkumar, R. Nithiaselvi, D. Santhi and K. Shibi Thomas (2022). Animal Husbandry Practices and Manure Management for Cost-effective Mitigation of Greenhouse Gas Emissions from Dairy Farms in India. *Biological Forum – An International Journal*, *14*(4): 618-622.